SOLENOID CONTROLLED VALVE

with 2-Way Internal Controls and Trio integrated Open-Auto-Close manual selector

Model IR-21T

The BERMAD 2-Way Solenoid Controlled Valve with **Trio integrated** Open-Auto-Close manual selector, is a hydraulically operated, diaphragm actuated control valve with internal hydraulic Feed & Bleed control loop. The Trio Integrated selector allows for open or close, manually overriding the electric signal.

The BERMAD Model IR-21T opens and closes drip-tight in response to an electric signal, which causes the solenoid to open or close the valve's internal hydraulic loop.

Features & Benefits

- Line Pressure Driven, Electrically Controlled On/Off
- Smooth valve opening and closing
 - Accurate and stable regulation
 - Low operating pressure requirements
- Plastic Globe Hydro-Efficient Valve
 - Unobstructed flow path
 - Single moving part
 - High flow capacity
 - Highly durable, chemical and cavitation resistant
- Unitized Flexible Diaphragm and Guided Plug
 - Prevents diaphragm erosion and distortion
- Fully Supported & Balanced Diaphragm
 - Requires low actuation pressure
- User-Friendly Design
 - Simple in-line inspection and service

Typical Applications

- Computerized Irrigation Systems
- Drip Systems
- Greenhouses Irrigation
- Systems Subject to Varying Supply Pressure
- Landscape
- Energy Saving Irrigation Systems



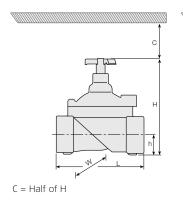


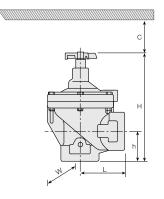
Typical installation

Technical Specifications

Dimensions and Weights

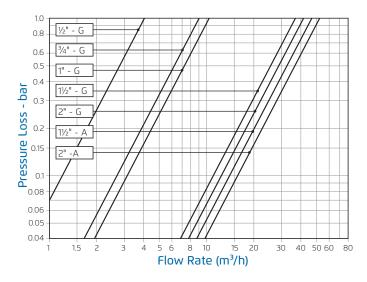
Pattern				Angle				
Size	DN	12	20	25	40	50	40	50
	Inch	1/2	3/4	1	11/2	2	11/2	2
L	mm	67	110	110	160	170	80	85
Н	mm	92	115	115	180	190	190	210
W	mm	42.5	78	78	125	125	125	125
h	mm	16	22	22	35	38	40	60
Weight	Kg	0.183	0.35	0.33	1	1.1	0.95	0.91





Flow Chart

2-Way circuit "Added Head Loss" (for "V" below 2 m/s): 0.3 bar



		G	G	G	G	Α	G	Α
Size	DN	12	20	25	40	40	50	50
Size	Inch	1/2	3/4	1	11/2	11/2	2	2
Flow Coefficient	KV	4	9	10.5	37	47	41	52

Valve flow coefficient, Kv or Cv $\Delta P = \left(\frac{Q}{Kv:Cv}\right)^2$ Where:

Kv = Valve flow coefficient

Cv = Valve flow coefficient (flow in gpm at Diff. Press. 1 psi)

Q = Flow rate (m³/h; gpm)

P = Differential pressure (bar; psi)

Cv = 1.155 Kv

Technical Data

Sizes: ½-2"; DN12-50

Patterns: Globe: 1/2-2"; DN12-50

Angle: 11/2 & 2"; DN40 & 50

End Connections: Female Threads BSP; NPT

Pressure Rating: 10 bar; 145 psi

Operating Pressure Range: 0.5-10 bar; 7-145 psi

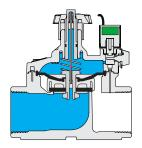
Standard Materials:

Body, Cover and Plug: Reinforced Nylon

Diaphragm: NR

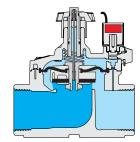
Seals: NBR [Buna-N] and NR Spring: Stainless Steel Cover Bolts: Stainless Steel Control Accessories: Plastic

Operation



Closed Position

The internal restriction continuously allows line pressure into the control chamber. The solenoid controls outflow from the control chamber. When the solenoid is closed it causes pressure to accumulate in the control chamber, thereby forcing the valve to close.



Open Position

Opening the Solenoid releases more flow from the control chamber than the restriction can allow in. This causes the accumulated pressure in the control chamber to drop, enabling the line pressure acting on the plug to open the valve.



www.bermad.com